
τu	GS
----	----

TUC	Head	Brake	Tail	Reverse	Fa ath and	Parking		A	1122.1	Control/	6	T :	Co alla ll
TUG	Lights	Lights	Lights	Light	Footbrake	Brake	Horn	Antiskid	Hitch	Gears	Seat	Tires	Seatbelts
	ļ		ļ	L				L					
L	ļ		ļ	L				L					



CLOSED CARTS	STATUS	BRAKE	TIRES	LUG NUTS	нітсн	CURTAIN	CLOSED CARTS	STATUS	BRAKE	TIRES	LUG NUTS	нітсн	CURTAIN	Closed Carts	STATUS	BRAKE	TIRES	BRAKE	LUG NUTS	нітсн
HR C	ARTS	STATUS	BRAKE	TIRES	LUG NUTS	нітсн	CURTAIN	CLOSED CARTS	STATUS	BRAKE	TIRES	LUG NUTS	нітсн	CURTAIN						


P										· · · · · · · · · · · · · · · · · · ·
├ ── ├		 	 		 		 			
├ ─── │							 			
								1	l.	L






OPEN							OPEN							OPEN					
CARTS	STATUS	BRAKE	TIRES	LUG NUTS	нітсн	CURTAIN	CARTS	STATUS	BRAKE	TIRES	LUG NUTS	нітсн	CURTAIN		STATUS	BRAKE	TIRES	LUG NUTS	нітсн

s	STATUS	BRAKE	TIRES	LUG NUTS	нітсн	CURTAIN	STATUS	BRAKE	TIRES	LUG NUTS	нітсн	CURTAIN	STATUS	BRAKE	TIRES	LUG NUTS	нітсн
T																	





		Foot		Reverse	Parking						Control
Belt Loaders	Head Lights	Brakes	Tail Lights	Lights	Brakes	Horn	Seats	Tires	Anti Skid	Gear Light	Вох
#											
#											
#											
Push Back									Fire Ext		
#											
Tow Bar	Safety Pin	Handle	Shear Pin								
#											
Transfer Carts	Status	Brakes	Tires	Lug Nuts	Hitch	Curtain	Sam 449	Bin Guard			
#											
								ļ			
			Safety	Safety	Ingestion		Foreign				
Safety Zone	J Line	Stop Mark	Envelope	Corridor	Zone	Fod Can	Objects	Cones			
Grour	nd power Cab	le									
Ground F	Power Contro	ol Box									
A/C Gro	ound Control	Box									
	PC Cradle					Yes	NO				
Cradle is prope	rly attached t	o an anchoi	ring device.								
All parts of the											
Safety chain is	oroperly atta	ched to the	cradle								
Caribiner (clip)	is attached to	o chain and	good condit	ion							
Safety chain is	used to secure	e the cradle	when not in	use.							
Caster locks are	e in good, wor	king condit	ion.								
Wheels move fi	reely and have	e limited we	ar and tear.								
	PC Air Ho										
Hose is in good											
Hose is arrange	d to allow air	to flow free	ly								
Coupler compo	onents are in a	worki, good	ng conditio	n.							



Ground Equipment

			васк ор			Signai	Reverse					
	Horn	Brake	Horn	Brake Lights	Tail lights	Lights	lights	Hitch	Head Lights	Tires	Fire Ex	
Fork Lift Provo												
Fork Lift Cargo												
Fork Lift Cargo												
Lav Truck)												
Lav Truck												
Lav Truck												
Pick Up Truck												
Sweeper												
Billy Goat												
	Tires	Tongue	E-Stop	Hoses								
Deicer 1												
Deicer 2												
Deicer 3												
	Brakes	End Caps	Tires	Tongue	Bumper	Guards						
Water Cart #1												
Water Cart #2												
Spill Cart												
	Lights	Brakes	Handles	Tongue								
Pax Stairs												
Pax Stairs												
	Tires	Hose	Brakes	Bumper	^r Guard							
Airstart												
Airstart												
Airstart												
	Tires	A/C Plug	Tongue	Fire Ext	Brakes	Bumper	r Guard					
GPU												
GPU								ļ			ļ	
GPU								ļ			ļ	
GPU								ļ			ļ	
GPU												

Jetway Checklist

Jetway Number	30	31	32	33	34	35	36	37	38	39	40	41	42	43	44	45	
Flood Light																	
Bag Lift Beacon																	
Bag Lift																	
Stairway/ Wheels																	
Slide																	
Jetway Exit Door																	
Stairway Light Outside Hand Rails																	
Bin Slip/Bungee																	
Outside Mirrors																	
Control Panel																	
Lower Lift Control																	
Auto Control Level																	
Cap Rotate/Vert/Horiz																	
Jetway Carpet/Floor																	
Canopy																	
Roll up Door																	
A/C Jetway Door Marking																	
Aisle Chair																	
Interior Mirrors																	
Jetway Interior Lights																	
Jetway Phone																	
Jetway Motion Bell																	
Jetway Beacon																	
Interior Hand Rails																	
Jetway Caution Marks																	
Boarding Door																	
Gate Reader/ Gate Phone																	

Jetway Checklist

Provisioning

	DASH LIGHT	HORN	PARKING BRAKE	BACK UP HORN	BRAKE LIGHTS	TAIL LIGHTS		REVERSE LIGHT	RED LIGHT	HEAD LIGHTS	TIRES	PLATFORM MIRRORS	DOOR MIRROR	PLATFORM SENSOR	PLATFORM LIGHT	WIPER BLADES	FRONT ROLLUP DOOR
TRUCKS																	
1																	
2																	
3																	
4																	
5																	
6																	
7																	
8																	
9																	
10																	
			RE KEY				WARE										
А			DRIVERSID				ICE R										
В			SSENGER S				FREE										
С			DE DRIVER				LEMON										
D			DE DRIVE				BREAK										
E			PASSENGE				Do										
F	REAR C	UTSIDE	E PASSENG	ERSIDE			OTH	IER									
		TIR	RE KEY		1		WARE										
A	F		DRIVERSID)F			ICE R										
B			SSENGER S			ļ	FREE										
C			DE DRIVER				LEMON		DM								
D			DE DRIVER				BREAKR										
E			PASSENG				Do										
F			E PASSENG				OTH										
									1								

PC Air Cradle/Hose

	Gate	Gate	Gate3	Gate	Gate	Gate	Gate	Gate	Gate	Gate	Gate	Gate	Gate	Gate	Gate
PC Air Cradle	30	31	2	33	34	35	36	37	38	39	40	41	42	43	44
Cradle is properly attached to an anchoring device.	Y/N	Y/N	Y/N	Y/N	Y/N	Y/N	Y/N	Y/N	Y/N	Y/N	Y/N	Y/N	Y/N	Y/N	Y/N
All parts of the cradle align properly	Y/N	Y/N	Y/N	Y/N	Y/N	Y/N	Y/N	Y/N	Y/N	Y/N	Y/N	Y/N	Y/N	Y/N	Y/N
Safety chain is properly attached to the cradle	Y/N	Y/N	Y/N	Y/N	Y/N	Y/N	Y/N	Y/N	Y/N	Y/N	Y/N	Y/N	Y/N	Y/N	Y/N
Caribiner (clip) is attached to chain and good condition	Y/N	Y/N	Y/N	Y/N	Y/N	Y/N	Y/N	Y/N	Y/N	Y/N	Y/N	Y/N	Y/N	Y/N	Y/N
Safety chain is used to secure the cradle when not in use.	Y/N	Y/N	Y/N	Y/N	Y/N	Y/N	Y/N	Y/N	Y/N	Y/N	Y/N	Y/N	Y/N	Y/N	Y/N
Caster locks are in good, working condition.	Y/N	Y/N	Y/N	Y/N	Y/N	Y/N	Y/N	Y/N	Y/N	Y/N	Y/N	Y/N	Y/N	Y/N	Y/N
Wheels move freely and have limited wear and tear.	Y/N	Y/N	Y/N	Y/N	Y/N	Y/N	Y/N	Y/N	Y/N	Y/N	Y/N	Y/N	Y/N	Y/N	Y/N
	•	-	-	-	-	PC Air	Hose	-	-	-	-	-	•	-	-
Hose is in good condition, free of tears.	Y/N	Y/N	Y/N	Y/N	Y/N	Y/N	Y/N	Y/N	Y/N	Y/N	Y/N	Y/N	Y/N	Y/N	Y/N
Hose is arranged to allow air to flow freely	Y/N	Y/N	Y/N	Y/N	Y/N	Y/N	Y/N	Y/N	Y/N	Y/N	Y/N	Y/N	Y/N	Y/N	Y/N
Coupler components are in good ,working condition.	Y/N	Y/N	Y/N	Y/N	Y/N	Y/N	Y/N	Y/N	Y/N	Y/N	Y/N	Y/N	Y/N	Y/N	Y/N

PC Air Cradle/Hose

